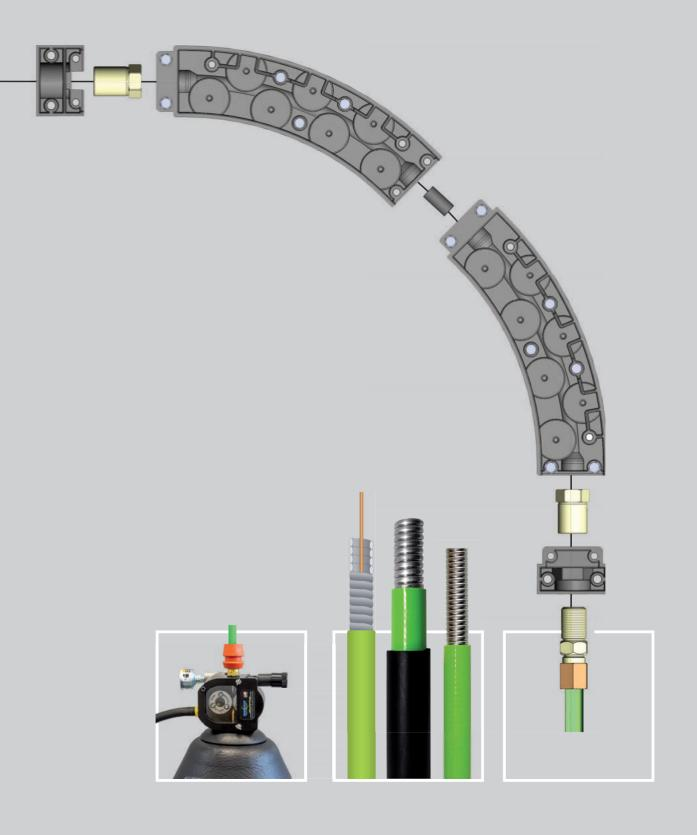


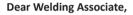
The art of wire feeding

Productcatalog welding wire dispensing systems



About Wire Wizard

"Give us your worst performing welding cell and we'll make it your best performing welding cell."



You're about to enter the world of the Wire Wizard. This Wizard will hand you a solution for each wire feed problem you are faced with or will be in future. Wire Wizard is the world leading brand in wire dispensing products. Started in 1985 by Elco Enterprices, Inc. in USA and brought over to Europe in 1999. Through anticipation of customer needs and ongoing dialogue with end users Wire Wizard created a distinct product line of High quality products.

What is Wire Wizard?

Wire Wizard is a range of products to dispense welding wire from any kind of spool or drum to any kind of wire feeder. This means that whatever kind of drums you're using; Wire Wizard has a cone especially for your type of drum. And also that whatever brand of robot or manual welding machine you use; Wire Wizard has a connector specially for your type of wire feeder. In combination with the high quality conduit you are able to connect everything to anything.

The first goal of Wire Wizard is to improve the productivity of your welding cell. Our motto: "Give us your worst performing welding cell and we'll make it your best performing welding cell."

Five steps to your solution

Wire Wizard keeps things simple. Each situation is connected with a universal type of connector and also the conduit is easy to choose. This makes it very easy to compose your own set of equipment specially for your situation. In five steps this catalogue takes you to a perfect set of equipment.

On our website www.wire-wizard.eu you can find our Wire Wizard Tool. With this tool we take you through five steps in order To compose your own perfect set of equipment. In step five you can easily add these items to a quotation request.



"The Wire Wizard Tool"

Wire Guide Modules

Philosophy: What causes the most friction in wire transport? Exactly, "the bends and curves in your conduit". Eliminate these curves, you'll eliminate the friction.

Within this way of thinking the straight ends of your wire feed are made with the familiar conduits and the bends are made with these Wire Guide Modules. Each module has a curve of 45 degrees and can be built together with other modules in order to make a 90, 135 or 180 degrees curves. In this way large distances can be bridged without assist.

The possibilities

very fast.



The most spectacular innovation in years are the Wire Guide Modules. A totally different concept of feeding wire.

The Wire Wizard program offers a total solution for all your wire feeding problems with high quality products. With a simple combination of products it is possible to equip every robot or welding machine with a drum placed at a variable distance. Extra advantage is that every connection is made with quick disconnections. This makes it very easy to replace or clean the conduit. To change from one type of wire to another can be done

Watch the video about Wire Wizard



Step 1 - Cones

Unbreakable polyethylene cones for all available drums made with two flexible window-flaps



Round drum cone

Round drum cone for Economical or Environmental fiber drums. The lip securely anchors the cone to the drum.

Size in cm	Part No.
51 cm	WW10201F
58 cm	WW10231F
67 cm	WW10260F



Octagon drum cone

Octagon drum cone for octagonal packs. The lip securely anchors the cone to the pack.

Size in cm Part No. WWOC205 WWOC235 H

Size in cm Part No. 60 cm WWOC235 L

52 cm

60 cm





Square drum cone

Square drum cone for square packs. The lip securely anchors the cone to the pack.

Size in cm	Part No.
54 cm	WWSC-21
61 cm	WWSC-24
72 cm	WWSC-28



Round drum cone

Round drum cone for standard fiber drums. Mounted with the metal ring supplied with the drum.

Size in cm Part No. WW10200C 51 cm 52 cm WW10204C



Direct Pull Kit

The WWDP is the most universal cone-connector and is the right choice for 99% of all applications.

The kit contains a female connector with insulationsleeve, a washer and a ceramic insert in a delrin socket.





Low profile hood

Orbital Arm kit

The orbital arm is developed to solve problems which can occure during the unwinding of drums. Small diameter wires and heavy tangling wire can cause nuts inside the drum. With the orbital arm these problems can be solved easily.

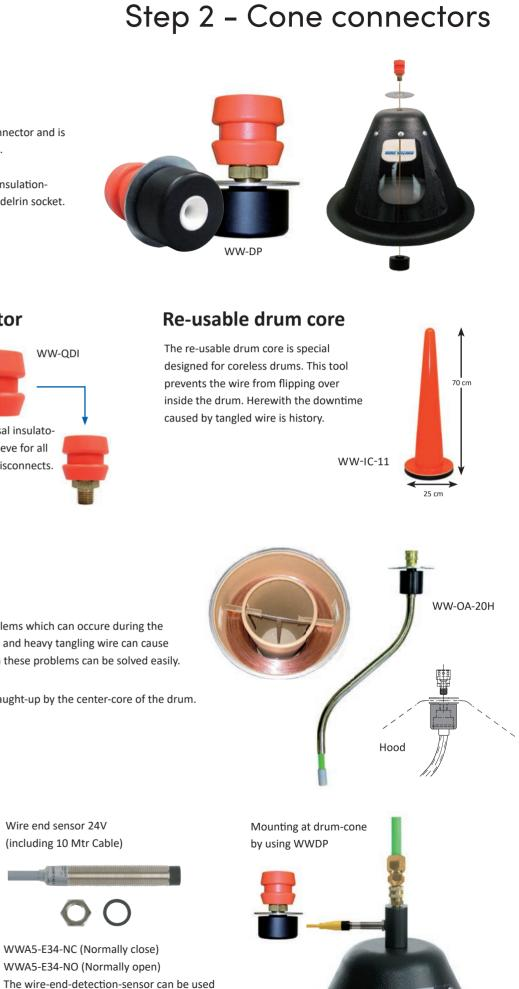
The orbital arm prevents the wire to get caught-up by the center-core of the drum.

Wire detection

Wire sensor block M12 (male thread in, female out)

WWSBM12






at Mild steel, stainless steel and aluminum.



5

Step 3 - Conduits for Mild Steel

Extra Flexible Conduit



The Wire Wizard extra flexible conduit made with hard metal spring of elliptical wire for:

- Less contact with welding wire surface •
- Minimum friction
- Smooth round edges in bends
- Easy to feed in new wire



The double insulation jacket makes the right proportion in stiff and flexible.

	Part No.	Dimensions in mm inside x outside	Connector	Use for wire	Order quantity	Bulk length
	FC-X	6,0 x 12,7 mm	A-10CX	0,6 -1,6 mm	Per mtr	30,5 mtr
The FC-X liner is the standard for MIG/MAG welding						
	FC-XH	7,5 x 15,5 mm	A-10R	1,6 - 2,4 mm	Per mtr	30,5 mtr
	FC-XH-LW	10,0 x 19,0 mm	A-9+A6	2,4 - 5,0 mm	Per mtr	30,5 mtr

Get connected in 3 steps



Cut your conduit at the right length with a cutter or angle grinder. Attention: Do not strip it

Push the connector onto the liner. Make sure the clamping ring is in place.



Tighten the connector with two wrenches.

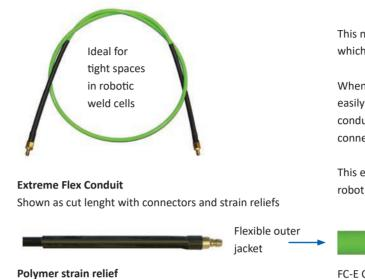
Extra Flexible Conduit in fixed lengths with swaged connectors

All conduits in our range are also available in fixed lengths with swaged connectors. For the FC-X we have made some standards.

Length*	Part No.
1,5 m	FCX015
3,0 m	FCX030
5,0 m	FCX050
8,0 m	FCX080
10,0 m	FCX100

ith swaged connectors. For th	
Two Swaged connectors	
One side with polymer strain relief	\wedge
*Other lengths can be made at request	

Extreme Flex Conduit



Included on all pre-cut lenghts

Available lengths and connectors

FC-E Conduit per meter	
LECCECCECCECCECCE	
FC-E	
Diameter: 6,0 x 11,7 mm	
Order quantity: per meter	
Bulk length: 30,5 meter	
Standard connector A-10CH A-11E-2-3 Reïnforcement tube	
Strain relief connector A-10CH-SR	

FC	-E Conduit in fixed lengths	with two different con	nections	
Wire Wizard		Panasonic/Nitto		
3,0 m	FCE030W	3,0 m	FCE030P	
5,0 m	FCE050W	5, 0m	FCE050P	
7,5 m	FCE075W	7,5 m	FCE075P	
10,0 m	FCE0100W	10,0 m	FCE0100P	
2x at conduit	At feeder / drum	2x at conduit	At feeder / drum	
- 00	-	Z		
Wizard male bayo	net fits wizard female QD	Panasonic fits Niito I	HI Cupla Ace connector	

Step 3 - Extreme Flexible Conduit

This new extreme flexible conduit is made for those robotic applications in which the robot has to operate in a very tight welding cell.

When using a regular stiff conduit for such applications, the conduit can easily hook up with other parts. Or in case of a fast moving robot the conduit can hit against the walls of the cell causing damage to the feeder connectors

This extreme flexible conduit bends easy into the small spaces around the

Patented low friction LEALLANDANANAN elliptical liner

FC-E Conduit



Step 3 - Conduits Stainless Steel & Aluminum

Polymer Conduit



The Wire Wizard polymer conduit is made of a cross-linked polymer which unites all the best in one.

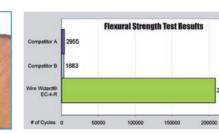
- Low friction coefficient
- Extended wear
- High durability
- Light in weight

Tested for maximum durability by continuously flexing it back and forward. The EC-4 lasts over 200.000 times. That's the amount of the leading competition times 70!



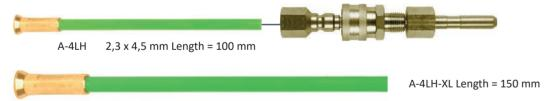
Non-Crosslinked Conduit A Non-Crosslinked Conduit B





Part No.	Dimensions in mm	Connector	Use for wire	Order quantity	Bulk length
EC-4	7,6 x 11,7 mm	A-10CH	0,6 -1,6 mm	Per mtr	152 mtr
TI	he EC-4 liner is the stand	ard for MIG/MA	G welding		
EC-5	10,0 x 15,2 mm	A-10R	1,6 - 5,0 mm	Per mtr	152 mtr

Polymer liner insert for metal-free connector transit



The A-4LH is designed to prevent the wire from shaving against the steel connectors. The EC-4 conduit nudge against the liner-insert which makes the wire transit completely metal-free.




Polymer Conduit in fixed lengths with thread connectors

All conduits in our range are also available in fixed lengths with thread-connectors For the EC-4 we have some standards.

Length*	Part No.	Length*	Part No.
1,5 m	EC4-015	8,0 m	EC4-080
3,0 m	EC4-030	10,0 m	EC4-100
5,0 m	EC4-050	12,0 m	EC4-120

*Other lenghts can be made at request

Connectors for Extra Flexible Conduit



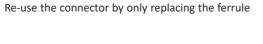
Connectors for Extreme Flexible Conduit



Connectors for Polymer Conduit



Replacement ferrules for compression connectors











A-9-FE

A-10XFE

A-10CFE

Step 4 - Conduit Connectors

n-Line	Compression with Strain relief
	-11E-2-3 inforce-
A-10HM	A-10CH-SR 4 2 E

hreading	In-Line	Union	lief 👔
L6F4	A-10HM		For connectors with a strain relief
L6F5	A-10RM	A-10RU	For connectors add -SR to the





Part No.
A-10CFE
A-10XFE
A-10RFE
A-9-FE


Step 5 - Feeder connectors

To connect the conduit to your wire feeder Wire Wizard offers a wide range of feeder-adapters. One for each feeder available in welding industry. All feeder-adapters are made with a female quick disconnect which fits the male bayonet at the conduit, this makes:

- Quick exchange of conduit possible
- A rotation point at the feeder to relief torsion in the conduit

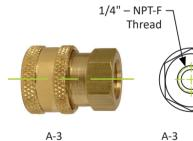


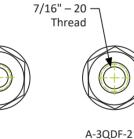
Quick Disconnects (female)



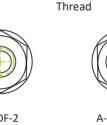
Quick Disconnect with inside thread to mount directly at the inlet guide of the feeder

1/2" - 20 -





OTC





9/16" - 18 ·

Thread



M14 x 1.5 · Thread

Panasonic

Thread adapters


A-3QDF-5




Inlet guides with guick disconnect special for one brand







33,00



WWTT-DP



WWTT-DP for plate mounting with ceramic insert

10



A-16MST A-15 1/4" NPT-M for use in Derlin thread

m	- 3
	- (

1/4" BSP (GAS) A-15-1 7/16"-20 A-15-2

9/16"-20



A-16F4

1/4" NPT-F

A-16F5

A-16F6

1/2" NPT-F

3/8" NPT-F


Step 5 - Feeder connectors

A-2NA-5

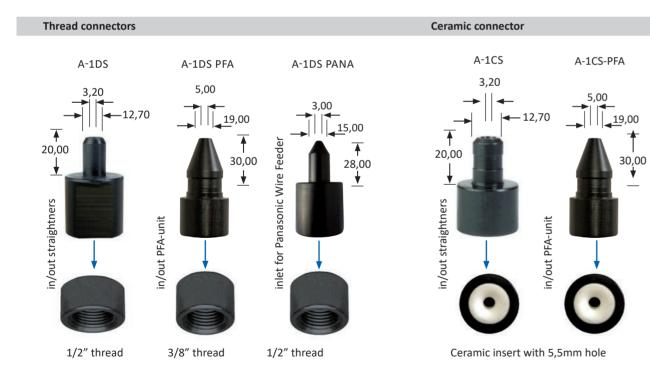
Inlet adapter for Lincoln Twinarc feeder



Inlet adapters with female thread



Derlin-plastic connectors for insulated feed through



ID x OD

9,5 x 12,70 mm

Universal inlet guide with quick disconnect



The A-1AK universal inlet kit is an inlet adapter with four phenolic bushings to make a solid and stable fitting in several sizes of holes.



ID x OD ID x OD 9,5 x 15,90 mm 15,90 x 19,00 mm 15,90 x 22,20 mm

ID x OD

Small Wire Straightener



Medium Wire Straightener

WS-1000H

WS-1000L

 $(W \times H \times D)$

Weight: 1,8 Kg

For wire sizes 2,0 - 3,2 mm Dimensions: 145 x 85 x 48 mm (W x H x D) Weight: 0,8 Kg



A1-LNCS

Straightener inlet with ceramic insert

Large Wire Straightener



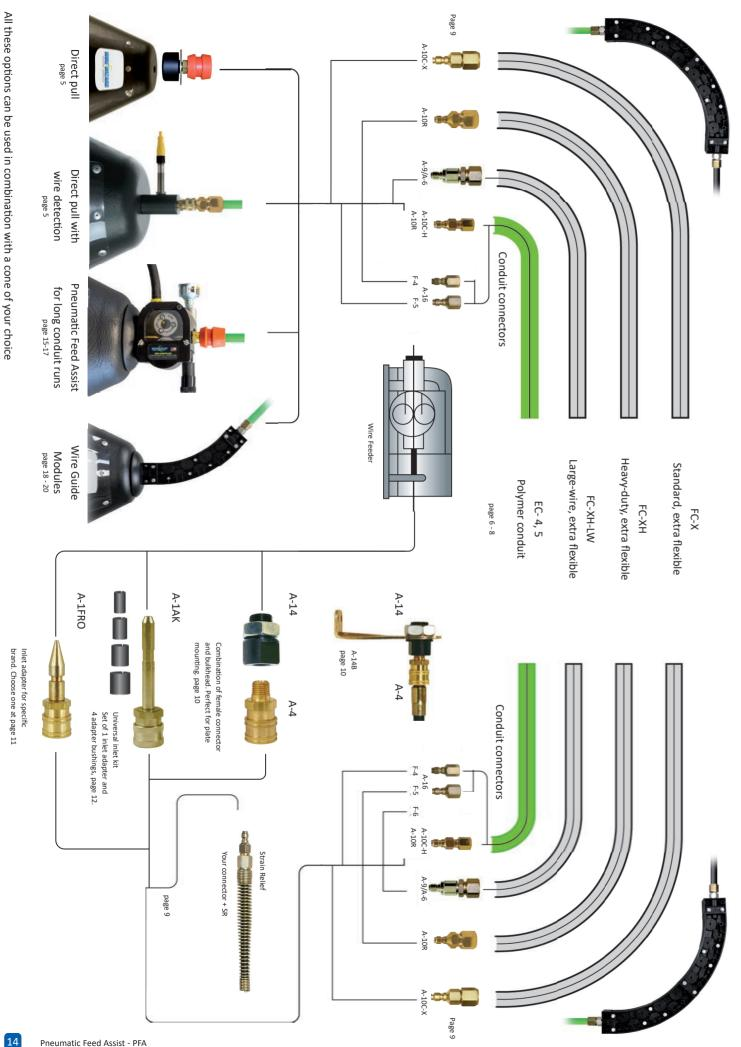
Facts and fables about Straighteners

These straighteners have an aluminium body, insulated rollers and are made with a location calibration and a scale at the tension knob for fine adjustment. The units at this page are called wire straighteners, but are in fact wire benders. A unit with three rollers can only bend the wire. When used at a wire coming from a spool you can in fact straighten the wire by bending it in the opposite direction. In case of wire coming from a drum the function of these units is to bend the wire in such way that the wire will not wobble when it comes out of the torch but curve out in one direction. Mainly when using aluminium from drums this can be a big problem. When it comes to the position of the unit at the welding installation, we strongly recommend to mount it at the entrance of the wire feeder.

A-7 = Bushings only



13



Why?

Why use a wire feed assist? The PFA is used at those installations in which a long cable run cannot be avoided. 10 Meter, 20 or 30 Meter? The PFA makes it possible.

How?

The air-powered motor pushes the wire to the outer corner of the conduit. The pushing-force is adjusted in a way that the motor keeps the wire at a mechanical tension. When the welding starts the wire is pulled into the inner-corner which will undo the resistance and makes the air-motor run freely. This process makes the wire float between the inner and outer corners inside the conduit.



Features

- Works independent, no signal needed, shop air only
- Feeds wire up to 30 meter
- Works with all wires and all welding machines •
- Reduces drag, wear and arc failures
- Increases conduit life, feeder life and production ٠

Pneumatic Feed Assist - PFA





Wire Feed Assist






Advantages:

- Quick roll exchange
- Small housing
- Suited for SAW

PFA-FRL







All items above are included in the standard set

PFA Drive Rolls



All PFA drive rolls are hard chromed and polished for maximum performance and durability.

Discription	Part No.
U-groove Feed roll 1,0mm for PFA (per piece)	PFADR10
U-groove Feed roll 1,2mm for PFA (per piece)	PFADR12
U-groove Feed roll 1,4mm for PFA (per piece)	PFADR14
U-groove Feed roll 1,6mm for PFA (per piece)	PFADR16
Other diameters at request	

Wall mount bracket



- PFA no longer mounted at drum cone • Easy drum replacement • No longer dependent on drum shape •

with bolts.

Single solenoid kit

Solenoid valve kit used to reduce air consumption by the PFA during down time.

This 24 volt valve kit is supplied with 10 mtr cable and the needed 3/8 thread connectors and is mounted at FRL entrance. The signal the solenoid uses can be connected parallel to the gas valve, or in case of SAW welding, parallel with the flux valve, in both cases the PFA will always be powered during welding.

Double solenoid kit

Double action solenoid valve kit used at classic PFA to feed and retract the wire if needed

Kit is supplied with:

- Filter/Regulator
- Liquidator (oil-unit) ٠
- 24Volt Solenoid valve •
- 2x 10 meter electrical cable •
- 2x 2 meter pneumatic hose 8mm
- Pneumatic quick connectors 8mm with 1/4 thread ٠
- Low threshold quick exhaust for motor outlet •
- Exhaust filter

Feed Assist Accessories

Advantages:

PFA can be mounted to the wall/cell above the drum. This bracket is supplied



Order one extra inlet adapter. Either with quick disconnect or ceramic insert.





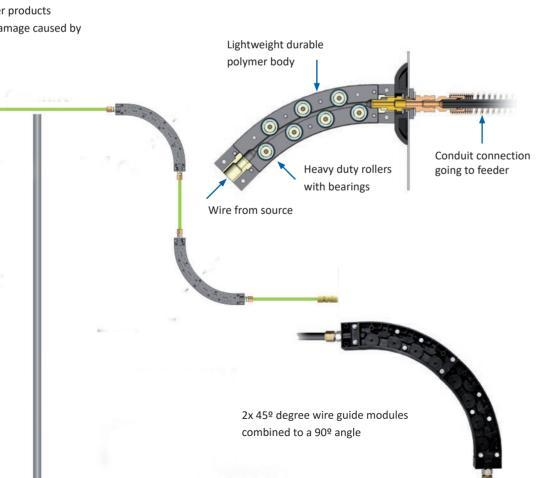


Wire Guide Modules

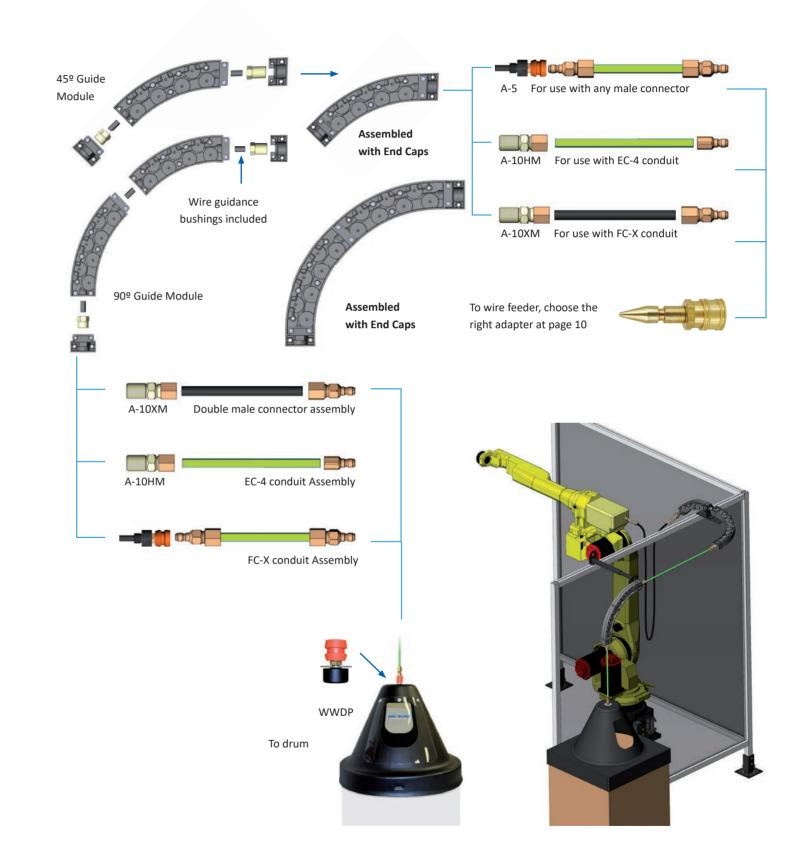


The new way of thinking in feeding wire, what causes the friction in your wire supply?... the bends! Eliminate the bends, you will eliminate the friction. Feed over 30 meters without assist

- Create any bend you like by connecting the modules
- For all kinds of wire from 0,6 to 2,4 mm
- Much cheaper than other roller products
- 3 years Guarantee (excludes damage caused by contaminants)




Installation example for Wire Guide Module & end cap assemblies



Wire

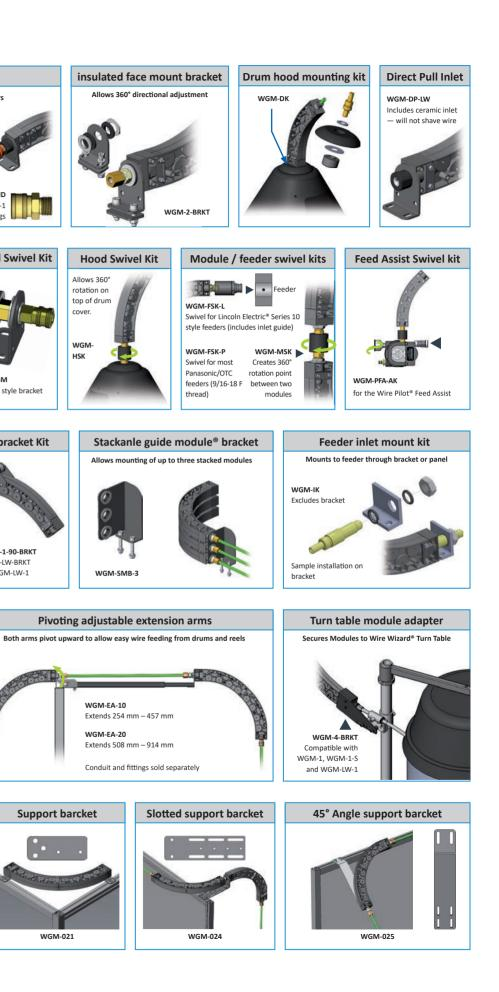
Source





Wire Guide Modules

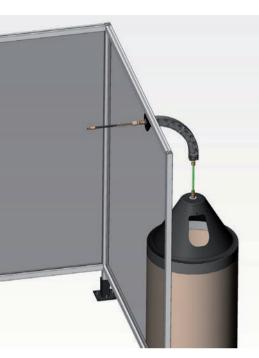
20

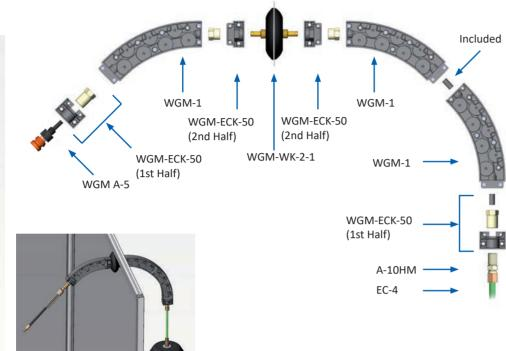


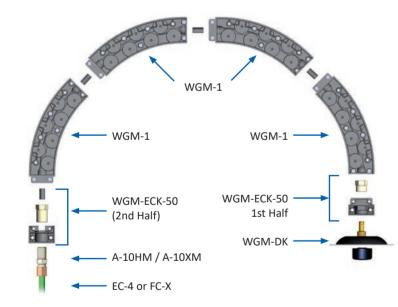
cover

HSK

Installation example










Application: Automotive production plant Drums at first floor above robotic installation

Data before modification		Data after modification		
Distance drum to feeder :	6,6 Meter	Distance drum to feeder:	6,6 Meter	
Set-up:	Cheap plastic liner only	Set-up:	FC-X Liner + 180 module	
Pull test:	Variating 3,5 - 7,0 Kg	Pull test:	constant 0,35 Kg	
Feeder power:	0,7 Ampere	Feeder power:	0,15 Ampere	
Maintenance:	Changing liner once in two weeks	Maintenance:	Free of maintenance for over three years	










Compact Module 90



WGM-C1 IN: 1/4" female thread OUT: 1/4" female thread

compact modules.



Flex module cable chain

Featuring the same innovative concept as the other Wire Wizard Guide Modules, the FLEX Module is designed especially for welding applications with automated tracks, gantries and booms. The FLEX Module is built up from segments with ball-bearing rollers guiding the wire. These rollers eliminate friction and drag on the wire, providing a smooth, consistent wire feed. For wires 0,8mm – 1,6mm



n	Part No.
e FLEX Module per Meter	WGM-F-B
e FLEX Module End Cap Kit	WGM-F2-ECK

Submerged Arc Welding



Spiral Conduits

	Article	Dimensions	Connector	Wire	Order	Coil
	FC-XH	7,5 x 15,50 mm	A-10R	1,6 - 2,4 mm	Per mtr	30,5 mtr
	FC-XH-LW	10,0 x 19,00 mm	A-9+A6 or A9 + A6 HD	2,4 - 4,8 mm	Per mtr	30,5 mtr
Polymer Conduits						
	EC-5	10,0 x 15,20 mm	A-10R	1,6 - 5,0 mm	Per mtr	152 mtr

HD Connector with large bayonet



Specially for the large wire diameters used in Submerged Arc Welding Wire Wizard developed a range of connectors with a large Bayonet. These HD connectors provide a larger feedthrough than the regular connectors and avoid the connector passage becomes a bottleneck in your system.

By using these heavy duty connectors wire shaving inside the connector can be avoid.



Mechanical turn tables





WWTT-500 WWTT-500 W + Wheels

Removable guide arm

for easy drum change

Lenght x Width = 76x66cm Weight: 64,5 kg Max. Load : 500 Kg Max Dia 66 cm

Bracket for mounting PFA-unit at Turn Table

Part # WWTT-PBS



PFA3-Unit for SAW




Drive Rolls for PFA3 unit SAW

PFA feed rollers U-Groove	Part No.
U-Groove Feed roll 2,0mm p.p.	PFADR20
U-Groove Feed roll 2,4mm p.p.	PFADR24
U-Groove Feed roll 3,2mm p.p.	PFADR32
U-Groove Feed roll 4,0mm p.p.	PFADR40









With single PFA for 2,0 to 2,8 mm PFA-union connector A1DS-PFA-U With double PFA for 3,2 to 5,0 mm









1 mt hose

Turn table

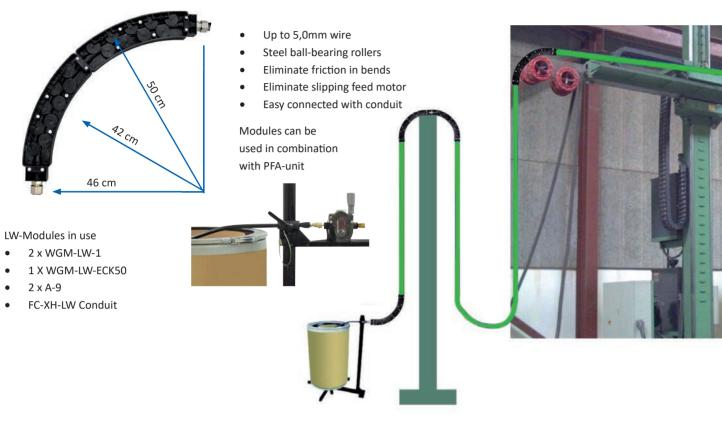
All items above are included in the standard set



PFA-oil

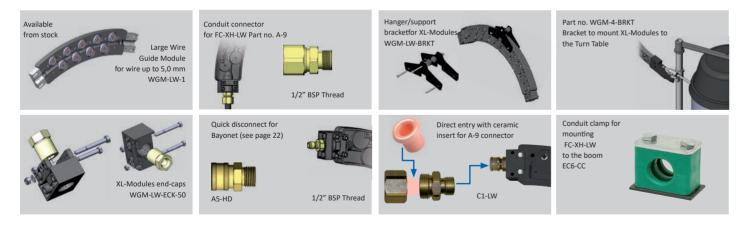
Submerged Arc Welding 25

Wire Guide Modules for large wire





Wire Guide Modules accessoires



Flex module cable chain

Featuring the same innovative concept as the fixed radius Wire Wizard[®] Guide Modules, the Guide Module[®] FLEX System is designed especially for welding applications using a traversing axis, gantry or boom. The FLEX utilizes a series of rollers with bearings to eliminate skid friction on the wire, providing a smooth, consistent wire feed. Externally mountable to select igus[®] Track Systems. Large FLEX Modules are compatible with steel wire 1,6 mm to 4 mm, making them an ideal solution for SAW welding applications. End caps (sold separately) are 12,7 mm NPT-F threaded to fit Large Guide Module Fittings. Patent pending design.



Description	Part No.
Wire Guide FLEX Module LW per Meter	WGM-F-LW-B
Wire Guide FLEX Module LW End Cap Kit	WGM-F-LW-ECK

Avoid losing lots of time with feeding in a new wire. Due to the large wire diameters used in the submerged arc business feeding in a new wire can be a very time consuming job. All this time your production is down. With this small, hand-held butt welder the wire-ends can be welded together very easily. Once the welding is done the feeder motor will do the rest and welding restarts much quicker as before.

For Submerged Arc Wires is not an automatic drum change setup available.

End-less wire by using wire detection sensor

How it works

- Step 1 Drum is empty and wire end passes the sensor
- Step 2 The sensor signals stops the welding
- Step 3 Disconnect conduit at "A" and place Cone at the new drum
- Step 4 Feed the new wire through the conduit
- Step 5 Weld the old wire end to the new wire end with the butt welder
- Step 6 Push the overlength into the drum and connect the conduit again at "A"
- Step 7 Start welding again



26

Non-Stop Wire Dispensing

New in the Wire Wizard range Butt Welder for Submerged Arc Wire Weld up to 5 mm without problem

27

Non-Stop Wire Dispensing






What do we need?

How?

Changing drums = downtime? Not in case of an endless wire system. The wire from the new, full drum is connected to the end of the drum in use. If that drum is empty, the wire flips over to the full drum and keeps running. This transfer from one drum to another is without interruption of the welding.


Why?

- No more downtime during change of drum and feeding in new wire •
- No more half finished products and burn-backs caused by wire-end •
- More production
- End-less wire
- How does it work?
- And what do we need for it?



BW-WP Wire Dresser 1,0mm BW-WD10 1,2mm BW-WD12 Pulls the welded wire through a set of cutting blades of exact size to strip off

Wire Parters

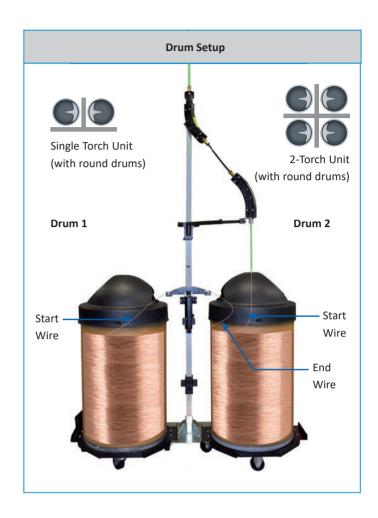


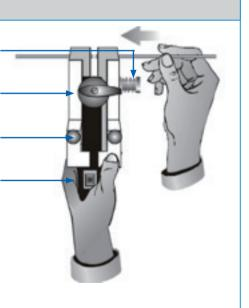
the weld-bur

With wire gage for 1,0/1,2/1,4/1,6mm



28





CE-Marking 240 Volt / 50 Hz Weight: 13 Kg Range 1,0 mm - 2,0mm

Anti-Spatter Solutions

Spatter Shield the new way of anti-spatter

What is Spatter Shield?

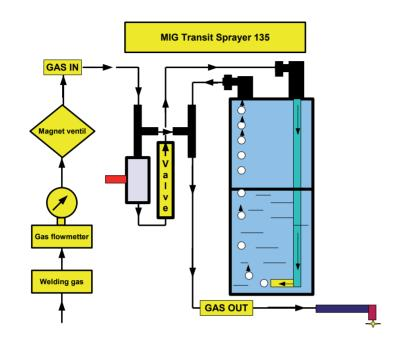
Spatter Shield is a revolutionary new way of anti-spatter.

- Up till now we protected the work piece against the spatter.
- From now on we protect the spatter against the work piece.

How does it work??

The Spatter Shield unit contains a special fluid which is atomised into the shielding gas. This mist creates a shielding layer around the spatter which makes that it won't stick to the work piece, tooling or jig. The same shielding layer is created at the torch parts which are herewith protected as well.

The unit is easily installed and one 70ml bottle of fluid can be used to weld up to 250 Kg of welding wire. Works for mild steel and Stainless steel but not for Aluminium



Regulator

Mounting kit





•

•

•

•

•

Traditional anti-spatter

For the traditional use of anti-spatter Wire Wizard offers the range of Blue Magic anti-spatter products. This cost effective, environmentally safe product provides a superb performance even in high temperature applications.

- Non-flammable no harmful chemicals •
- Biodegradable low pH-level •
- Contains no silicone •
- Perfect paint over properties •


Blue magic[™] concentrate



To avoid high freight costs we can also supply the Blue Magic[™] in a concentrate.

This concentrate is sold in 19 liter jerrycans and can be mixed with deonized water to a total of 200 liter of Blue Magic anti-spatter.

Blue Magic[™] Concentrate EAS1000-CC



Less or no after treatment of workpiece Less cleaning cycles of torch needed Longer lifetime of torch consumables Longer lifetime of jig and tooling Clean weld cell by using less fluids More production



Blue Magic[™]

Discription	Part No.
1 Liter Bottle	EAS1000-C32
3,8 Liter Bottle	EAS1000-C1
19 Liter Jerrycan	EAS1000-C5
200 Liter Jerrycan	EAS1000-C



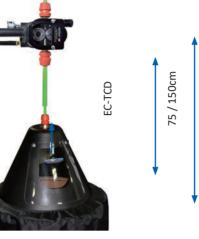
Support Equipment

CE-MARKED Handling Equipment

Universal stand for PFA and Module Mounting

Wire Wizard offers a solution for stand-alone drums. This stand makes it possible to mount the modules or PFA above the drum without support from the cellwall.

Since there is no equipment mounted at the drum cone, drums are easy to change. Stand is supplied with one arm and can be extended with more arms or a spool holder.



Make changing drums easy with this telescoping liner, simple disconnect from the drum hood and slide the conduit up. EC-TCD



Spool-holder only

WW-USH

Spool connector kit with ceramic insert

WWTT-DP



•

• Spring loaded clamp holds drum firmly in place

Drum lifter with safety hooks

For fiber or steel drums

CE-certified

Designed for ECO-Drums

Capacity: 500 Kg

Weight 8 / 9 Kg

Usable with straps or handles

- Accepts diameters from 47 cm to 66 cm
 - Weight : 11,4 kg : 453 kg Capacity

NOTE: Drum rim must be within 25 mm of the top of the drum. Content weight must not exceed the drum manufacturers' packing limit. Drums must be closed with lids properly sealed.

Heavy duty drum dolly round

- Non-conductive wheels
- 7,5 cm Textile wheels
- HD Roller bearings
- Easy movable
- Deck height 12 cm
- Capacity: 500 Kg
- Weight 10,5 Kg

FDD-21 Up to 53 cm

Heavy duty drum dolly reversable



Small set-up At FDD-MD = up to 54 cm At FDD-MD-LD = up to 64 cm



Large set-up At FDD-MD = up to 64 cm At FDD-MD-LD = up to 76 cm

Part No.	Description
WW-US	Universal Stand + arm
WW-USA	Additional Arm
WW-USSH	Spool-holder + bracket

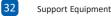
Retractable conduit balancers & hangers

WILDING PRODUCTS



Spool-cover

WW-USC



REQUIZA



FDL drum lifter with FDL-FA



FDD-MD = 54/64 cm FDD-MD-LD = 64/76 cm

- Deck usable in two wavs •
- Non-conductive wheels
- 7,5 cm Textile wheels
- HD Roller bearings
- Easy movable
- Deck height 11 cm
- Capacity: 500 Kg
- Weight 10,5 / 13,5 Kg



Gas equipment

Adjustable gas savers

Wire Wizard Adjustable Gas Savers cut gas usage and allow the ultimate fine tuning for inert gas! The gas saver works by restricting gas surge upon arc starts, and the included screen prevents blockage. After installing, manufacturers have seen an average of 35% in gas savings and some manufacturers have even saved up to 50% on inert gas!







GFJ-ADJ-A 5/8"-18 Male x 5/8"-18 Female

GFJ-ADJ-B GFJ-ADJ-C 1/4"-18 Male NPT x 1/4"-18 Male NPT x 5/8"-18 Female NPT 1/4"-18 Female NPT

70

60

50

H 40

GFJ-ADJ-D 1/4"-19 Male BSPP x 1/4"-19 Female BSPP

Gas Savinas

0 1 2 3 4 5 6 7 8 9 10 11 12 13 14 15 16 17 18 19 20 21 22 23 24 25

TIME (SEC)



-Flowmeter Gas Saver

Gas savings as a result of eliminating gas surge upon arc start

- Reduces gas consumption by restricting gas surge upon arc starts, screen also prevents blockage
- Adjustable valve allows full control of gas flow, an added benefit for facilities utilizing long bulk gas delivery systems with pressure drops

Gas savers available for the inlet or outlet side of gas solenoid

Gas Flow Switch EL-RVMU

- Detects if gas flow is too high or too low
- Switches off in case of gas flow error •
- Usable as normally open or closed •
- Flow range 0,5-25 Ltr / min •
- 1/8 Thread connection •
- 24 VDC max 55mA



Digital Gas Flow Sensors



Gas Flow Sensor

Measures/monitors volume of gas flow as CFH or LPM, gas surges and total gas used (can function as a totalizer). Pre-calibrated with most shielding gas mixtures. Standalone version available.

WC-1-GS-1

EL-GMP

- Measures the precise gas flow at gascup or in gas main
- Pre-calibrated at all common gas mixtures With totalizing option to
- measure gas-usages
- With RS-232 serial output Operates at 9 volt battery

- Measures the actual gas flow (I/min)at the gascup
- Flexible hose for easy operator readings



Wire feed sensors

This hand-held battery operated tachometer is capable to measure the exact wire speed in meters per minute or meters per hour. This makes it possible to use the HHSS to calibrate your wire feeder. The HHSS also has a function to totalize the amount of wire in meters or centimeters. This function can be very helpful in order to measure the amount of welding wire used during a certain period. For example to measure the amount of wire used to weld a product.

Additional Features

- Handles wire diameters from 0,8 up to 3,2 mm.
- Rugged aluminum construction with Delrin wire guide head.
- Displays wire speed with automatic floating decimal point.

Digital wire feed sensor

The Wire Tracker[™] Digital Wire Monitor provides an easy way to monitor and track wire in robotic or semi-automatic MIG welding applications. The device may be mounted in-line for 24/7 monitoring or used as a portable unit to check wire usage per weld or wire feed speed. It provides a simple and accurate method for monitoring and totalizing wire consumption and measurement & verification of wire feed speed. The unit can also monitor and detect potential wire delivery issues with the optional add-on Feed Motor Current Sensor.

Wire draw gauge, model WWPT

The electronic WWPT is designed to accurately measure the draw weight of all diameters of weld wire pulling through the conduit. This allows the operator to determine if the conduit needs to be changed by the amount of strain the wire is creating on the feed motor. Hand-held, battery powered (9-volt).

Additional features

- Capable of averaging 10 pulls of wire, storing the largest draw
- Measures in English or metric at the touch of a button •
- Easy to read 5-digit LCD display
- Ergonomic plastic housing •

Non-flammable drum covers

Wire Wizard fire resistant drum covers provide a protection against cardboard drums catching fire. When drums stand near or inside the weld-cell the cardboard of the drum is a potential fire risk. Available for round, square and octagon drums.

Shape	Size	Part No.
Round/ Octagon	53 cm	DC-21R
Round/ Octagon	60 cm	DC-24R
Square	54 cm	DC-21S
Square	62 cm	DC-24S

Support equipment



HHSS-12 obtaining measurement at the torch end



WC-1WS-S

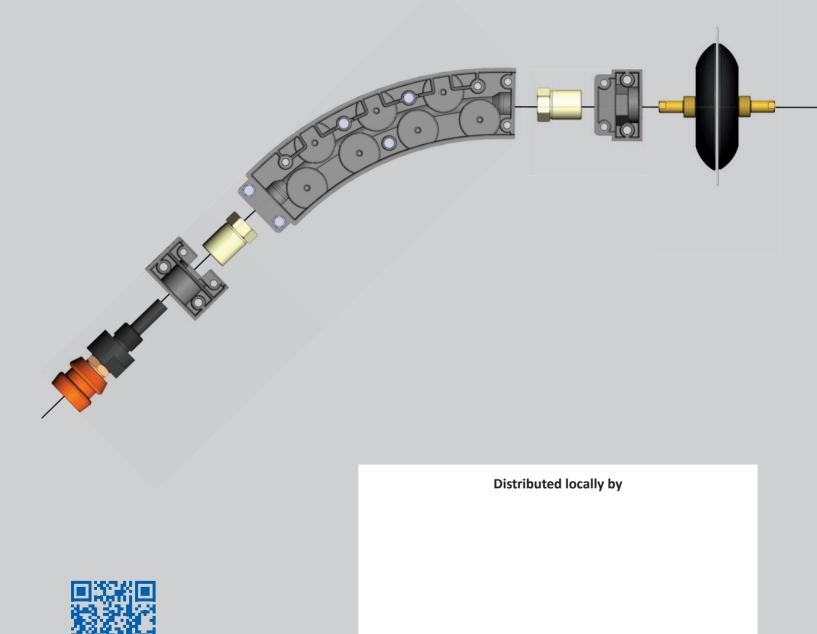


Wire draw gauge





The art of wire feeding www.wire-wizard.eu





sales@wire-wizard.eu www.wire-wizard.eu

2024-03